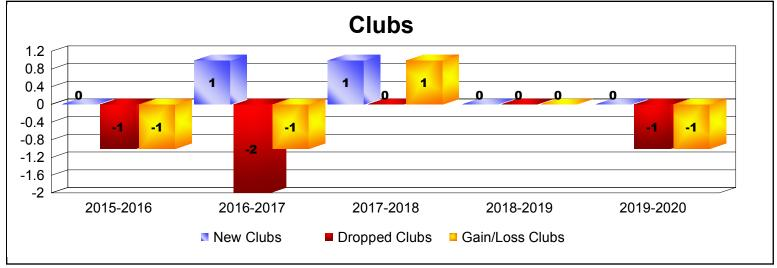
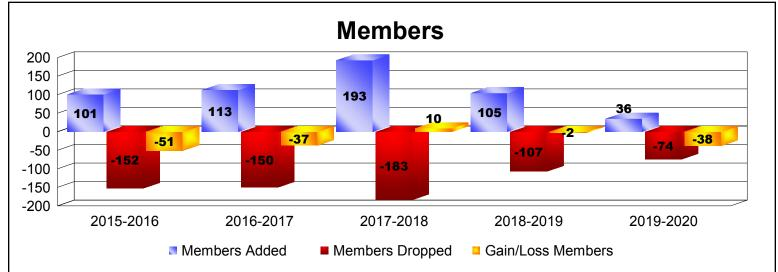
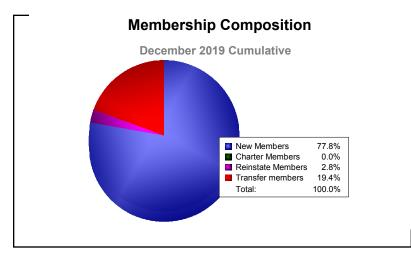
District 2 T3

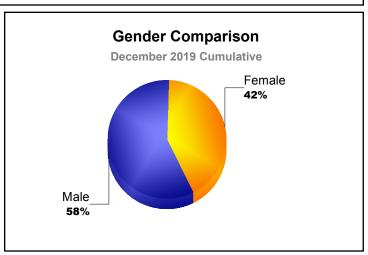
As of December 2019 Cumulative

Year	New Clubs	Dropped Clubs	Gain/ Loss Clubs	New Members	Charter Members	Reinstate Members	Transfer Members	Total Member Added	Total Members Dropped	Gain/ Loss Members
2015-2016	0	-1	-1	92	0	6	3	101	-152	-51
2016-2017	1	-2	-1	72	20	6	15	113	-150	-37
2017-2018	1	0	1	144	34	8	7	193	-183	10
2018-2019	0	0	0	99	0	3	3	105	-107	-2
2019-2020	0	-1	-1	28	0	1	7	36	-74	-38
Average	0	-1	0	87	11	5	7	110	-133	-24









MBR0065 Page 1 of 1 1/6/2020 4:35:14AM